MERITEX PARK SKY HARBOR

CLASS 'A' INDUSTRIAL SPACE FOR SUBLEASE

±43,606 SF OFFICE / WAREHOUSE | CENTRAL PHOENIX



2675 S 16TH STREET | BUILDING B | SUITE 100 | PHOENIX ARIZONA 85034



Randy Shell
Designated Broker
C 480.694.4100
randy@shellcommercial.com



Amanda Wright
Senior Associate
C 480.236.0037
amanda@shellcommercial.com



16410 N 91st St | Suite 112 Scottsdale, AZ 85260 480.443.3992 shellcommercial.com

PROPERTY DESCRIPTION

2675 S 16TH STREET | SUITE 100 | PHOENIX ARIZONA 85034

PROPERTY DESCRIPTION

AVAILABLE: 03/01/2024

SUBLEASE ENDS: 09/30/2025

LOCATION: CENTRAL PHOENIX

BUSINESS PARK: MERITEX PARK SKY HARBOR

BUILDING SIZE: ±130,421 SF

AVAILABLE SPACE: ± 43,606 SF

OFFICE: ± 2,123 SF

WAREHOUSE: ± 41,483 SF

COOLING: 100% HVAC

SPRINKERS: ESFR

CEILING CLEAR HEIGHT: ±28'

DOCK-HIGH DOORS: TWELVE (12) 10'X10'

GRADE LEVEL DOORS (RAMP): ONE (1) 12'X14'

POWER: 800 AMP; 277/480V

PARKING RATIO: ±1.14/1,000

ZONING: A-2 INDUSTRIAL

ADDITIONAL FEATURES:

SKYLIGHTS THROUGHOUT WAREHOUSE

• MOTION SENSOR LED LIGHTS IN WAREHOUSE


• MULTIPE ELECTRICAL DROPS




PROPERTY PHOTOS

2675 S 16TH STREET | SUITE 100 | PHOENIX ARIZONA 85034

SKYLIGHTS & MOTION-SENSOR LED LIGHTING THROUGHOUT EXPANSIVE WAREHOUSE







12 DOCK-HIGH 10'X10' ROLL-UP DOORS



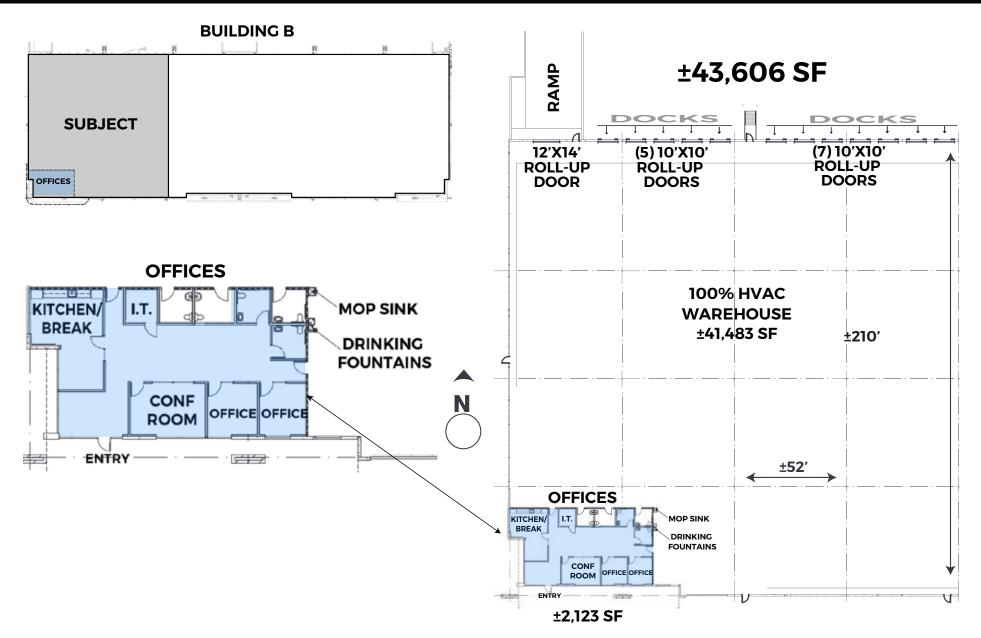
±28' CEILING CLEAR HEIGHT



ONE GRADE-LEVEL RAMP WITH 12'X14' ROLL-UP DOOR



2675 S 16TH STREET | SUITE 100 | PHOENIX ARIZONA 85034

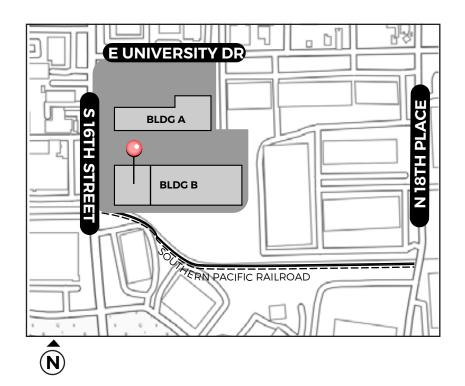


NOT TO SCALE

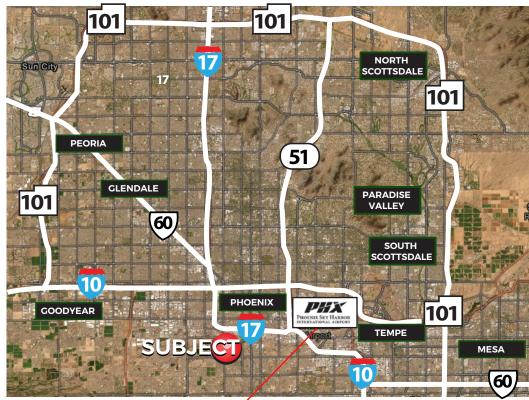
All information furnished regarding property for sale, rental or financing is from sources deemed reliable, but no warranty or representation is made to the accuracy thereof and same is submitted to errors, omissions, change of price, rental or other conditions, prior to sale, lease or financing or withdrawal without notice. No liability of any kind is to be imposed on the broker herein. This information has been secured from sources deemed reliable, however, we make no warranties as to its accuracy.

LOCATION MAP

2675 S 16TH STREET | SUITE 100 | PHOENIX ARIZONA 85034



CENTRAL LOCATION TO PHOENIX'S HIGHLY-RATED TRANSPORTATION INFRASTRUCTURE OFFERS IDEAL MOBILITY



APPROX ±10 MIN
DRIVE TO
PHX SKY HARBOR
INTERNATIONAL AIRPORT

